# Group Life and/or Accidental Death and Dismemberment Claim Form



AXA Equitable Life Insurance Company\* For Assistance Call (866) 274-9887; Fax (469) 417-1973

Regular Mail: AXA's Employee Benefits Group - P.O. Box 2107, Grapevine, TX 76099-2107 Express Mail: AXA's Employee Benefits Group - 8500 Freeport Pkwy 4th Floor, Irving, TX 75063

### Please send the completed form and all attachments to: AXA's Employee Benefits

Who is responsible for completing this form?

- 1. **Employer Statement** This section of the form should be completed by the employer who should mail it to the address noted above. The following information should also be provided.
  - a. A copy of the death certificate (a photocopy is acceptable)
  - b. The original enrollment form and any other enrollment forms indicating any change in coverage and
  - c. The most recent beneficiary designation form.
- Accidental Death Statement: If the claim is related to an accidental death; this section of the form should be completed by the employee or beneficiary. The completed form should be mailed to the address noted above.
- 3. **Dismemberment Statement:** If the claim is related to dismemberment; the first section should be completed by the beneficiary and the remaining sections should be completed by the attending physician. Please be aware any expenses charged by the physician are the responsibility of the beneficiary. This form should be mailed to the address noted above.

#### Questions?

If you have questions about the claim process or need help to complete these forms, please call the above toll-free number. Our customer representatives are available to help.

Policy Number	
Employer Name	



To be completed by the Beneficiary

AXA Equitable Life Insurance Company\* For Assistance Call (866) 274-9887; Fax (469) 417-1973

# **Fraud Warning**

## Alaska and New Hampshire:

Any person who, with a purpose to injure, defraud or deceive any insurance company, files a statement of claim containing any false, incomplete or misleading information is subject to prosecution and punishment for insurance fraud, as provided under state law.

## Alabama, Arkansas, Louisiana, Maryland, New Mexico, Rhode Island, Texas, West Virginia:

Any person who knowingly or willfully presents a false or fraudulent claim for payment of a loss or benefit or knowingly or willfully presents false information in an application for insurance is guilty of a crime and may be subject to civil and criminal penalties, including fines and confinement in prison.

## Arizona and California:

For your protection, Arizona or California law requires the following statement to appear on this form. Any person who knowingly presents a false or fraudulent claim for payment of a loss is guilty of a crime and may be subject to fines and confinement in state prison.

#### Colorado:

It is unlawful to knowingly provide false, incomplete, or misleading facts or information to an insurance company for the purpose of defrauding or attempting to defraud the company. Penalties may include imprisonment, fines, denial of insurance, and civil damages. Any insurance company or agent of an insurance company who knowingly provides false, incomplete, or misleading facts or information to a policyholder or claimant for the purpose of defrauding or attempting to defraud the policyholder or claimant with regard to a settlement or award payable from insurance proceeds

shall be reported to the Colorado division of insurance within the department of regulatory agencies.

## Delaware, Florida, Idaho, Indiana, and Oklahoma:

Any person who knowingly, and with intent to injure, defraud or deceive any insurer, files a statement of claim containing any false, incomplete or misleading information is guilty of a felony.

## District of Columbia, Maine, Tennessee, Virginia and Washington:

WARNING: It is a crime to knowingly provide false, incomplete, or misleading information to an insurance company for the purpose of defrauding the company or any other person. Penalties may include imprisonment, fines or a denial of insurance benefits.

## Kentucky and Pennsylvania:

Any person who knowingly and with the intent to defraud any insurance company or other person files an application for insurance or statement of claim containing any materially false information, or conceals for the purpose of misleading, information concerning any fact material thereto, commits a fraudulent insurance act, which is a crime, and subjects such person to criminal and civil penalties.

#### Minnesota:

A person who files a claim with intent to defraud or helps commit a fraud against an insurer is guilty of a crime.

### New Jersey:

Any person who knowingly files a statement of claim containing any false or misleading information is subject to criminal and civil penalties.

## **New York:**

Any person who knowingly and with intent to defraud any insurance company or other person files an application for insurance or statement of claim containing any materially false information, or conceals for the purpose of misleading, information concerning any fact material thereto, commits a fraudulent insurance act, which is a crime and shall also be subject to a civil penalty not to exceed five thousand dollars and the stated value of the claim for each such violation.

## NY STATE RESIDENTS READ AND SIGN ONLY:

I have read and understood the New York State Fraud \	Warning.	


Signature	: Date:
Ohio:	

Any person who, with intent to defraud or knowing that he is facilitating a fraud against an insurer, submits an application or files a claim containing a false or deceptive statement is guilty of insurance fraud.

# Oregon and All Other States:


Any person who, with intent to defraud or knowing that he is facilitating a fraud against an insurer, submits an application or files a claim containing a false or deceptive statement that is material to the interests of an insurer may be guilty of insurance fraud. **Puerto Rico:** 

Any person who knowingly and with the intention of defrauding presents false information in an insurance application, or presents, helps, or causes the presentation of a fraudulent claim for the payment of a loss or any other benefit, or presents more than one claim for the same damage or loss, shall incur a felony and, upon conviction, shall be sanctioned for each violation with the penalty of a fine of not less than five thousand dollars (\$5,000) and not more than ten thousand dollars (\$10,000), or a fixed term of imprisonment for three (3) years, or both penalties. Should aggravating circumstances are present, the penalty thus established may be increased to a maximum of five (5) years, if extenuating circumstances are present, it may be reduced to a minimum of two (2) years





A. Information About the Type of	completed by the Employer (PLEA of Claim – Please check all that apply	·	numbore
		7 and provide the policy and group	Tiuribers
Type of Coverage Being Claimed  Life Insurance	Type of Claim Submitted  Employee Death	Class	Location
	Dependent Death  Employee Death		
Accidental Death	Dependent Death		
Dismemberment	Employee Dependent		
B. Information About the Emplo	oyer		
Employers Name			
Street			Suite
City		L	Zip Code
City		- Cidio	Zip Gode
C. Information About the Employe	ee – The term "Employee" refers to en	mployees, member and/or retirees	
Employee Name (Last Name, First Name, MI)			Gender
			Male Female
2: .			
Street			Suite
City		State	Zip Code
Social Security Number	Date of Birth (MM DD YYYY)	Original Date of Hire (MMDDY)	YYY) Date of Death (MMDDYYYY)
Home Telephone Number	Cellular Telephone Number		
Date Employee Entered Eligible Class (N	MMDDYYYY) Termination & Rehire I	Dates (MMDDYYYY) Rehire:	
If this employee is or has been known by ano	other name(s) (such as a nickname, maiden name,	. etc.) Please provide name(s)	
		, , , , , , , , , , , , , , , , , , , ,	
		Hours Worked Per Week:	If eligibility is not based on hours worked, please
Employment Status Full-time Part-tin	me Retired Exempt Non-Exempt	Tiodis fromou i of from	describe
Salary/Rate of Pay Hourly	Solony Amount &	lah Titla/Class	
Houriy WeeklyBi-weeklySemi-monthly	Salary Amount \$	Job Title/Class	
	documentation. This information is necessary to a	<u>,</u>	ice benefit.
If the definition of annual earnings is:		Then provide as stated in your policy	
W/O		A copy of the prior year W2 and the last	payroll statement for the same year
W-2		Payroll reports	sione and/or honusos
Salary with commissions and/or bonus		<ul> <li>Documentation of commiss</li> </ul>	ions and/or bondses
		Documentation of commiss  Reason for Stopping Work	sions and/or boriuses
Salary with commissions and/or bonus	sored retirement benefits? Yes No		

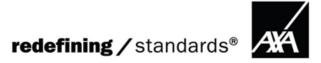





fe Insurance \$	Basic ' for self-administered group	Effective Date of Coverage (mmddyyyy)	\$ \$	· 	ctive Date of Coverage (mmddyyyy)
ependent Life \$ep - Accidental Death & Dismemberment \$ehanges to the Amount of Insurance Only required	Basic ' for self-administered group	(mmddyyyy)	\$\$ \$\$	· 	(mmddyyyy)
ccidental Death & Dismemberment \$ependent Life \$ep - Accidental Death & Dismemberment \$ehanges to the Amount of Insurance Only required	for self-administered group		\$ \$		
ependent Life \$ep - Accidental Death & Dismemberment \$ehanges to the Amount of Insurance Only required	for self-administered group		\$		
ep – Accidental Death & Dismemberment \$	for self-administered group				
hanges to the Amount of Insurance Only required	for self-administered group		<b>\$</b>		
			Ψ		
		ps			
asic Life \$	Amount of last change		Date of la	st change (mmddyyyy)	
		Increase			
oluntary/Supplemental Life \$		Increase			
ependent Life \$					
asic AD&D \$		Increase			
oluntary/Supplemental AD&D \$		Increase			
ependent AD&D \$		Increase Decrease			
ependent Name (Last Name, First Name, MI)	pleted this section if the cla	aim is for the death of the employee's c	ependent.		
	pleted this section if the cla				
elationship to Employee	pleted this section if the cla	Dependent Date of Birth (mmddyyyy)		it Date of Death (mmddyy)	(y)
elationship to Employee		Dependent Date of Birth (mmddyyyy)	Depender	it Date of Death (mmddyy)	y)
· · · · · · · · · · · · · · · · · · ·	lent Gender		Depender	it Date of Death (mmddyy)	ry)
elationship to Employee	lent Gender	Dependent Date of Birth (mmddyyyy)	Depender	it Date of Death (mmddyy)	y)
elationship to Employee  Spouse *	lent Gender  → □ Female	Dependent Date of Birth (mmddyyyy)  Dependent Effective Date of Coverage	Depender	it Date of Death (mmddyy)	y)
elationship to Employee  Spouse *	lent Gender  → □ Female	Dependent Date of Birth (mmddyyyy)  Dependent Effective Date of Coverage	Depender (mmddyyyy)		y) 
elationship to Employee  Spouse * Child  ependent Social Security Number  Dependent Male  hanges to the Amount of Insurance - Only required for	lent Gender  Female  or self-administered groups	Dependent Date of Birth (mmddyyyy)  Dependent Effective Date of Coverage	Depender (mmddyyyy)	st change (mmddyyyy)	
elationship to Employee  Spouse * Child  ependent Social Security Number  Dependent Male  hanges to the Amount of Insurance - Only required for asic Life	lent Gender  Female  or self-administered groups  Amount of last change	Dependent Date of Birth (mmddyyyy)  Dependent Effective Date of Coverage	Depender (mmddyyyy)	st change (mmddyyyy)	
elationship to Employee  Spouse * Child ependent Social Security Number  Dependent Male  hanges to the Amount of Insurance - Only required for asic Life  upplemental Life  \$	lent Gender  Female  or self-administered groups  Amount of last change	Dependent Date of Birth (mmddyyyy)  Dependent Effective Date of Coverage	Depender (mmddyyyy)	st change (mmddyyyy)	
elationship to Employee  Spouse * Child ependent Social Security Number Dependent Social Security Number Changes to the Amount of Insurance - Only required for asic Life Scurity Scur	lent Gender  Female  or self-administered groups  Amount of last change	Dependent Date of Birth (mmddyyyy)  Dependent Effective Date of Coverage    Dependent Effective Date of Coverage	Depender (mmddyyyy)  Date of la	st change (mmddyyyy)	
elationship to Employee  Spouse * Child ependent Social Security Number  Dependent Male  hanges to the Amount of Insurance - Only required for asic Life  upplemental Life  supplemental Life	lent Gender  Female  or self-administered groups  Amount of last change	Dependent Date of Birth (mmddyyyy)  Dependent Effective Date of Coverage  Increase Decrease Increase Decrease Increase Decrease Increase Decrease Increase Decrease	Depender (mmddyyyy)  Date of la	st change (mmddyyyy)	
elationship to Employee  Spouse * Child ependent Social Security Number  Dependent Social Security Number  Male  hanges to the Amount of Insurance - Only required for the security Sec	lent Gender  Female  For self-administered groups  Amount of last change	Dependent Date of Birth (mmddyyyy)  Dependent Effective Date of Coverage    Decrease   D	Depender (mmddyyyy)  Date of la	st change (mmddyyyy)	
elationship to Employee  Spouse * Child ependent Social Security Number  Dependent Social Security Number  Male  Changes to the Amount of Insurance - Only required for asic Life  upplemental Life  supplemental Accidental Death & Dismemberment  supplemental Accidental Death & Dismemberment	lent Gender  Permale  or self-administered groups  Amount of last change	Dependent Date of Birth (mmddyyyy)  Dependent Effective Date of Coverage  Increase Decrease	Depender (mmddyyyy)  Date of la	st change (mmddyyyy)	


<sup>\*</sup> Note: Spouse includes the Proposed Insured's legally married spouse, or civil union partner or domestic partner if legally recognized in the governing jurisdiction

Policy Number	
Employer Name	



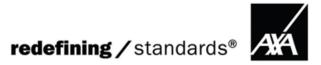
Employee's Name			Date of Birth (mmddy	уууу)
Information About the Employee's Beneficiary(ies) – If claim is for the death of the employee, please additional beneficiary on a separate sheet of paper and include it with this form.	complete this section. If there are mor	e than three. Please p	rovide the following in	formation for eac
Name, Address & Telephone Number	Relationship	Social Security Number	Date of Birth	Percentage
Name				
Street				
City, State, Zip, Telephone #				
Name				
Street				
City, State, Zip, Telephone #				
Name				
Street				
City, State, Zip, Telephone #				
				Total Must Equal 100%
A copy of the most recent beneficiary designation form is enclosed Yes No	f no, please explain			
Information About Minor Beneficiary – If any of the above beneficiaries are minor children, please cor minor beneficiary on a separate sheet of paper and include it with this form.	nplete this section. If there is more that	n one, please provide t	he following information	on for each addition
ame of Minor Child (Last Name, Suffix, First Name, MI)				
dult Representative of Minor Child (Last Name, Suffix, First Name, MI)				
ailing Address of Adult Representative				
ity, State, Zip, Telephone Number of Adult Representative				
ormation About and Signature of Administrator (Please print)				
he above statements are true and complete to the best of my knowledge and belief.				
dministrator's Name				
dministrator's Title	Telephone Number	Fax Number		





	ext of kin, if the claim is related to the accidental		ployee
- the employee, if the Please attach copies of any police and/or el	e claim is related to the accidental death of a dep mergency medical services reports.	endent 	
A. Information About the Employee			
Employee Name (Last Name, First Name, MI)			Date of Birth (mmddyyyy)
B. Information About the Deceased  Deceased Name (Last Name, Suffix, First Name, MI)			
Deceased Social Security Number	Deceased Date of Birth (mmddyyyy)		Date of Death (mmddyyyy)
Deceased Social Security (various)			Date of Death (Hilliodyyyy)
Relationship to the Employee Self Spouse	☐ Civil Union Partner ☐ Domestic Partner ☐ Child		
C. Information About the Accident			
Date of the accident (mmddyyyy)	LIF	me of accident:	
Where did the accident happen?	•		
Describe how the accident happened			
D. Information About the Responding Authorities	- \		T-Undone Number
Names of Public Agencies (Fire Dept., Police Dept., EMS, et	c.)		Telephone Number
Names of Public Agencies (Fire Dept., Police Dept., EMS, et	c.)		Telephone Number
Names of Public Agencies (Fire Dept., Police Dept., EMS, et	c)		Telephone Number
Tradition of a denoting of the depth, and depth, and	0-)		respirate Nation
Names of Public Agencies (Fire Dept., Police Dept., EMS, et	c.)		Telephone Number
Names of Public Agencies (Fire Dept., Police Dept., EMS, et	c.)		Telephone Number
E. Information About Physicians/Hospitals			
Please provide the following information about all the physici information for each additional physician/hospital on a separation	ans/hospitals who attended the deceased for injuries sustained in ate sheet of paper and include it with the form.	in this accident. If the	re were more than three, please share the following
Physicians/Hospital Name	Mailing address	Telephone	9

Policy Number	
Employer Name	



	For Assistance Call (8	66) 274-9887; Fax (469) 417-19
Accidental Death Statement (Continued)		
F. Information About Previous Medical Conditions		<u> </u>
Please provide the following information about all physicians who treated the deceased for any medical condition information for each additional physician on a separate sheet of paper and include it with this form.	in the last five years. If there were more that	an five, please share the following
Physician Name, Specialty, Address and Telephone Number		Medical Condition Treated
G. Signature		
The above statements are true and complete to the best of my knowledge and belief		
Print Name		Telephone Number
Signature		Date Signed

Policy Number	
Employer Name	




## **Dismemberment Statement (Please Print)**

Please be aware any expensed charged by the physician is the responsibility of the beneficiary.

Please attach copies of any police and/or emergency medical services reports.

	NDING PHYSICIAN'S STATE	MENT	
To be completed by Employee Patient's Name	Date of Birth	Social Secur	ity Number
Address	City	State	Zip
To be completed by Physician  Type of InjuryOn w  Had patient previously had medical attention for this inju		eat the patient for this injury? _ y whom?	
Describe the injury and its affected body part(s).	ny. 165 146 ii 166, 5	, wildiii.	Date of injury
What complications, if any, have arisen?			
What surgery was performed?			Date of surgery
Name of Surgeon			
Name and address of Hospital	Н	ospitalized From:	To:
Was claimant under the influence of alcohol and/or other of the injury described above caused an amputation or long please indicate location of amputation or area of injury of the Manda and Feet Add any necessary comments below.	oss of body usage, is this amputation		o Unknown

Policy Number	
Employer Name	



# ATTENDING PHYSICIAN'S STATEMENT

Loss of Hearing/Speech or Sight In your medical opinion, has this patient sustained completed and irrecoverable hearing loss due to an injury? Yes No					_	
Right ear	Left ear	Both ears				
Please provide copies of auditory test results.						
In your medical opinion, has this patient sustained complete and irrecoverable loss of speech due to an injury? Yes No						
Please provide copies	of speech test resu	lts.				
Please indicate best co	orrected visual acuit	ty and/or area of injury a	as of(Date).			
Right eye: Co	orrected	Uncorrected				
Left eye: Co	rrected	Uncorrected				
Physician Name: (pleas	se print)					
Address:			City		State	Zip
Telephone number:		Fax r	number:	Taxpaye	r's Identificat	ion number:
Physician's Signature:		Specialty/Degree:		Date		





Beneficiary Statement	Beneficiary Statement				
Each beneficiary should complete all	sections as well as th	ne W9 form.			
Section 1: Deceased's Information					
First Name	MI	Last Name			
Social Security Number		Date of Death			
Section 2: Beneficiary's Information					
First Name	MI	Last Name			
Address		City	State		
Telephone	Da	ate of Birth			
<ul> <li>AXA requires your Taxpayer Identific         Employer Identification Number.     </li> <li>Are an individual, your Taxpayer</li> <li>Represent a trust or estate, the Tax</li> <li>Represent a minor, please provid</li> <li>Are applying for a Taxpayer Identification</li> </ul>	lf you: Identification Number axpayer Identification e the minor's Social S	is the Social Security Numb Number is its Employer Idei ecurity Number.	ntification Number.		
Taxpayer Identification Number/Form W9 Certification:					
Under penalties of perjury, I certify that (cross out any item that is not true):					
<ol> <li>The number shown on the application is my correct social security/Tax ID number,</li> <li>I am not subject to backup withholding due to failure to report interest or dividend income,</li> <li>I am not subject to FATCA reporting</li> </ol>					
If you crossed out item 3 above, plea	se indicate country of	citizenship			
And attach applicable IRS Form W-9	(BEN, BEN-E, EXP, EC	CI, IMY).			
Social Security Number or Taxpayer	Identification Number	of beneficiary			
XSignature		 Date			

Please return the completed form(s) to: AXA Equitable Life Insurance Company

Employee Benefits Group

P.O. Box 2107

Grapevine, TX 76099-2107

Fax to: (469) 417-1973



# **Request for Taxpayer Identification Number and Certification**

▶ Go to www.irs.gov/FormW9 for instructions and the latest information.

Give Form to the requester. Do not send to the IRS.

	1	Name (as shown on your income tax return). Name is required on this line; do not leave this line blank					-			
	2	Business name/disregarded entity name, if different from above								
<b>s</b> on page 3.	3	Check appropriate box for federal tax classification of the person whose name is entered on line 1. Cl following seven boxes.  Individual/sole proprietor or C Corporation S Corporation Partnership single-member LLC		y <b>one</b> o		certa	ain entit uctions	es, no on pag	t individ	ly only to uals; see
g g	١,					LAGI	iipi payt	e cour	= (II ally)	
두 를		Limited liability company. Enter the tax classification (C=C corporation, S=S corporation, P=Partne				_				
Print or type. Specific Instructions on		<b>Note:</b> Check the appropriate box in the line above for the tax classification of the single-member of LLC if the LLC is classified as a single-member LLC that is disregarded from the owner unless the another LLC that is <b>not</b> disregarded from the owner for U.S. federal tax purposes. Otherwise, a single-member LLC that is <b>not</b> disregarded from the owner for U.S. federal tax purposes.	owner o gle-men	of the LI	LC is	code	nption f e (if any		ATCA re	porting
н ё	١.	is disregarded from the owner should check the appropriate box for the tax classification of its own	ner.							
ě		Other (see instructions) ►								ide the U.S.)
See <b>S</b> c	5	Address (number, street, and apt. or suite no.) See instructions.	Reque	ester's	name	and ac	ldress (d	optiona	al)	
S	6	City, state, and ZIP code								
	7	List account number(s) here (optional)								
Par	t I	Taxpayer Identification Number (TIN)								
		ur TIN in the appropriate box. The TIN provided must match the name given on line 1 to a	oid/	Soc	cial se	curity	numbe	r		
backu reside entitie	p v nt s,	withholding. For individuals, this is generally your social security number (SSN). However, alien, sole proprietor, or disregarded entity, see the instructions for Part I, later. For other t is your employer identification number (EIN). If you do not have a number, see <i>How to g</i> o	for a			_		_		
TIN, la	ate	<b>.</b>		or						
Treter in the deceant is in more than one hame, see the methodishe for the 117 ties see 777 at 74a176 and		ploye	yer identification number							
Numb	er	To Give the Requester for guidelines on whose number to enter.				-				
Par	П	Certification							<del>                                     </del>	
		enalties of perjury, I certify that:								
	•	umber shown on this form is my correct taxpayer identification number (or I am waiting for	a num	her to	he is	sued :	to me).	and		
2. I ar Ser	n n vic	ot subject to backup withholding because: (a) I am exempt from backup withholding, or (b) e (IRS) that I am subject to backup withholding as a result of a failure to report all interest ger subject to backup withholding; and	) I have	e not b	een r	notifie	d by th	e Inte		
3. I ar	n a	U.S. citizen or other U.S. person (defined below); and								

4. The FATCA code(s) entered on this form (if any) indicating that I am exempt from FATCA reporting is correct.

Certification instructions. You must cross out item 2 above if you have been notified by the IRS that you are currently subject to backup withholding because

Sign	Signature of		-
Here	Signature of U.S. person ►	Date ▶	

# **General Instructions**

Section references are to the Internal Revenue Code unless otherwise noted.

**Future developments.** For the latest information about developments related to Form W-9 and its instructions, such as legislation enacted after they were published, go to www.irs.gov/FormW9.

# Purpose of Form

An individual or entity (Form W-9 requester) who is required to file an information return with the IRS must obtain your correct taxpayer identification number (TIN) which may be your social security number (SSN), individual taxpayer identification number (ITIN), adoption taxpayer identification number (ATIN), or employer identification number (EIN), to report on an information return the amount paid to you, or other amount reportable on an information return. Examples of information returns include, but are not limited to, the following.

• Form 1099-INT (interest earned or paid)

- Form 1099-DIV (dividends, including those from stocks or mutual funds)
- Form 1099-MISC (various types of income, prizes, awards, or gross proceeds)
- Form 1099-B (stock or mutual fund sales and certain other transactions by brokers)
- Form 1099-S (proceeds from real estate transactions)
- Form 1099-K (merchant card and third party network transactions)
- Form 1098 (home mortgage interest), 1098-E (student loan interest), 1098-T (tuition)
- Form 1099-C (canceled debt)
- Form 1099-A (acquisition or abandonment of secured property)

Use Form W-9 only if you are a U.S. person (including a resident alien), to provide your correct TIN.

If you do not return Form W-9 to the requester with a TIN, you might be subject to backup withholding. See What is backup withholding,

By signing the filled-out form, you:

- 1. Certify that the TIN you are giving is correct (or you are waiting for a number to be issued),
  - 2. Certify that you are not subject to backup withholding, or
- 3. Claim exemption from backup withholding if you are a U.S. exempt payee. If applicable, you are also certifying that as a U.S. person, your allocable share of any partnership income from a U.S. trade or business is not subject to the withholding tax on foreign partners' share of effectively connected income, and
- 4. Certify that FATCA code(s) entered on this form (if any) indicating that you are exempt from the FATCA reporting, is correct. See *What is FATCA reporting*, later, for further information.

**Note:** If you are a U.S. person and a requester gives you a form other than Form W-9 to request your TIN, you must use the requester's form if it is substantially similar to this Form W-9.

**Definition of a U.S. person.** For federal tax purposes, you are considered a U.S. person if you are:

- An individual who is a U.S. citizen or U.S. resident alien;
- A partnership, corporation, company, or association created or organized in the United States or under the laws of the United States;
- · An estate (other than a foreign estate); or
- A domestic trust (as defined in Regulations section 301.7701-7).

Special rules for partnerships. Partnerships that conduct a trade or business in the United States are generally required to pay a withholding tax under section 1446 on any foreign partners' share of effectively connected taxable income from such business. Further, in certain cases where a Form W-9 has not been received, the rules under section 1446 require a partnership to presume that a partner is a foreign person, and pay the section 1446 withholding tax. Therefore, if you are a U.S. person that is a partner in a partnership conducting a trade or business in the United States, provide Form W-9 to the partnership to establish your U.S. status and avoid section 1446 withholding on your share of partnership income.

In the cases below, the following person must give Form W-9 to the partnership for purposes of establishing its U.S. status and avoiding withholding on its allocable share of net income from the partnership conducting a trade or business in the United States.

- In the case of a disregarded entity with a U.S. owner, the U.S. owner of the disregarded entity and not the entity;
- In the case of a grantor trust with a U.S. grantor or other U.S. owner, generally, the U.S. grantor or other U.S. owner of the grantor trust and not the trust; and
- In the case of a U.S. trust (other than a grantor trust), the U.S. trust (other than a grantor trust) and not the beneficiaries of the trust.

**Foreign person.** If you are a foreign person or the U.S. branch of a foreign bank that has elected to be treated as a U.S. person, do not use Form W-9. Instead, use the appropriate Form W-8 or Form 8233 (see Pub. 515, Withholding of Tax on Nonresident Aliens and Foreign Entities).

Nonresident alien who becomes a resident alien. Generally, only a nonresident alien individual may use the terms of a tax treaty to reduce or eliminate U.S. tax on certain types of income. However, most tax treaties contain a provision known as a "saving clause." Exceptions specified in the saving clause may permit an exemption from tax to continue for certain types of income even after the payee has otherwise become a U.S. resident alien for tax purposes.

If you are a U.S. resident alien who is relying on an exception contained in the saving clause of a tax treaty to claim an exemption from U.S. tax on certain types of income, you must attach a statement to Form W-9 that specifies the following five items.

- 1. The treaty country. Generally, this must be the same treaty under which you claimed exemption from tax as a nonresident alien.
  - 2. The treaty article addressing the income.
- 3. The article number (or location) in the tax treaty that contains the saving clause and its exceptions.
- 4. The type and amount of income that qualifies for the exemption from tax.
- 5. Sufficient facts to justify the exemption from tax under the terms of the treaty article.

**Example.** Article 20 of the U.S.-China income tax treaty allows an exemption from tax for scholarship income received by a Chinese student temporarily present in the United States. Under U.S. law, this student will become a resident alien for tax purposes if his or her stay in the United States exceeds 5 calendar years. However, paragraph 2 of the first Protocol to the U.S.-China treaty (dated April 30, 1984) allows the provisions of Article 20 to continue to apply even after the Chinese student becomes a resident alien of the United States. A Chinese student who qualifies for this exception (under paragraph 2 of the first protocol) and is relying on this exception to claim an exemption from tax on his or her scholarship or fellowship income would attach to Form W-9 a statement that includes the information described above to support that exemption.

If you are a nonresident alien or a foreign entity, give the requester the appropriate completed Form W-8 or Form 8233.

## **Backup Withholding**

What is backup withholding? Persons making certain payments to you must under certain conditions withhold and pay to the IRS 28% of such payments. This is called "backup withholding." Payments that may be subject to backup withholding include interest, tax-exempt interest, dividends, broker and barter exchange transactions, rents, royalties, nonemployee pay, payments made in settlement of payment card and third party network transactions, and certain payments from fishing boat operators. Real estate transactions are not subject to backup withholding.

You will not be subject to backup withholding on payments you receive if you give the requester your correct TIN, make the proper certifications, and report all your taxable interest and dividends on your tax return.

#### Payments you receive will be subject to backup withholding if:

- 1. You do not furnish your TIN to the requester,
- 2. You do not certify your TIN when required (see the instructions for Part II for details),
  - 3. The IRS tells the requester that you furnished an incorrect TIN,
- 4. The IRS tells you that you are subject to backup withholding because you did not report all your interest and dividends on your tax return (for reportable interest and dividends only), or
- 5. You do not certify to the requester that you are not subject to backup withholding under 4 above (for reportable interest and dividend accounts opened after 1983 only).

Certain payees and payments are exempt from backup withholding. See *Exempt payee code*, later, and the separate Instructions for the Requester of Form W-9 for more information.

Also see Special rules for partnerships, earlier.

# What is FATCA Reporting?

The Foreign Account Tax Compliance Act (FATCA) requires a participating foreign financial institution to report all United States account holders that are specified United States persons. Certain payees are exempt from FATCA reporting. See *Exemption from FATCA reporting code*, later, and the Instructions for the Requester of Form W-9 for more information.

# **Updating Your Information**

You must provide updated information to any person to whom you claimed to be an exempt payee if you are no longer an exempt payee and anticipate receiving reportable payments in the future from this person. For example, you may need to provide updated information if you are a C corporation that elects to be an S corporation, or if you no longer are tax exempt. In addition, you must furnish a new Form W-9 if the name or TIN changes for the account; for example, if the grantor of a grantor trust dies.

## **Penalties**

Failure to furnish TIN. If you fail to furnish your correct TIN to a requester, you are subject to a penalty of \$50 for each such failure unless your failure is due to reasonable cause and not to willful neglect.

**Civil penalty for false information with respect to withholding.** If you make a false statement with no reasonable basis that results in no backup withholding, you are subject to a \$500 penalty.

**Criminal penalty for falsifying information.** Willfully falsifying certifications or affirmations may subject you to criminal penalties including fines and/or imprisonment.

Misuse of TINs. If the requester discloses or uses TINs in violation of federal law, the requester may be subject to civil and criminal penalties.

# **Specific Instructions**

## Line 1

You must enter one of the following on this line; **do not** leave this line blank. The name should match the name on your tax return.

If this Form W-9 is for a joint account (other than an account maintained by a foreign financial institution (FFI)), list first, and then circle, the name of the person or entity whose number you entered in Part I of Form W-9. If you are providing Form W-9 to an FFI to document a joint account, each holder of the account that is a U.S. person must provide a Form W-9.

a. **Individual.** Generally, enter the name shown on your tax return. If you have changed your last name without informing the Social Security Administration (SSA) of the name change, enter your first name, the last name as shown on your social security card, and your new last name.

**Note: ITIN applicant:** Enter your individual name as it was entered on your Form W-7 application, line 1a. This should also be the same as the name you entered on the Form 1040/1040A/1040EZ you filed with your application.

- b. **Sole proprietor or single-member LLC.** Enter your individual name as shown on your 1040/1040A/1040EZ on line 1. You may enter your business, trade, or "doing business as" (DBA) name on line 2.
- c. Partnership, LLC that is not a single-member LLC, C corporation, or S corporation. Enter the entity's name as shown on the entity's tax return on line 1 and any business, trade, or DBA name on line 2.
- d. **Other entities.** Enter your name as shown on required U.S. federal tax documents on line 1. This name should match the name shown on the charter or other legal document creating the entity. You may enter any business, trade, or DBA name on line 2.
- e. **Disregarded entity.** For U.S. federal tax purposes, an entity that is disregarded as an entity separate from its owner is treated as a "disregarded entity." See Regulations section 301.7701-2(c)(2)(iii). Enter the owner's name on line 1. The name of the entity entered on line 1 should never be a disregarded entity. The name on line 1 should be the name shown on the income tax return on which the income should be reported. For example, if a foreign LLC that is treated as a disregarded entity for U.S. federal tax purposes has a single owner that is a U.S. person, the U.S. owner's name is required to be provided on line 1. If the direct owner of the entity is also a disregarded entity, enter the first owner that is not disregarded for federal tax purposes. Enter the disregarded entity's name on line 2, "Business name/disregarded entity name." If the owner of the disregarded entity is a foreign person, the owner must complete an appropriate Form W-8 instead of a Form W-9. This is the case even if the foreign person has a U.S. TIN.

#### Line 2

If you have a business name, trade name, DBA name, or disregarded entity name, you may enter it on line 2.

#### Line 3

Check the appropriate box on line 3 for the U.S. federal tax classification of the person whose name is entered on line 1. Check only one box on line 3.

IF the entity/person on line 1 is a(n)	THEN check the box for
Corporation	Corporation
Individual     Sole proprietorship, or     Single-member limited liability company (LLC) owned by an individual and disregarded for U.S. federal tax purposes.	Individual/sole proprietor or single- member LLC
LLC treated as a partnership for U.S. federal tax purposes, LLC that has filed Form 8832 or 2553 to be taxed as a corporation, or LLC that is disregarded as an entity separate from its owner but the owner is another LLC that is not disregarded for U.S. federal tax purposes.	Limited liability company and enter the appropriate tax classification. (P= Partnership; C= C corporation; or S= S corporation)
Partnership	Partnership
Trust/estate	Trust/estate

## Line 4, Exemptions

If you are exempt from backup withholding and/or FATCA reporting, enter in the appropriate space on line 4 any code(s) that may apply to you.

#### Exempt payee code.

- Generally, individuals (including sole proprietors) are not exempt from backup withholding.
- Except as provided below, corporations are exempt from backup withholding for certain payments, including interest and dividends.
- Corporations are not exempt from backup withholding for payments made in settlement of payment card or third party network transactions.
- Corporations are not exempt from backup withholding with respect to attorneys' fees or gross proceeds paid to attorneys, and corporations that provide medical or health care services are not exempt with respect to payments reportable on Form 1099-MISC.

The following codes identify payees that are exempt from backup withholding. Enter the appropriate code in the space in line 4.

- 1—An organization exempt from tax under section 501(a), any IRA, or a custodial account under section 403(b)(7) if the account satisfies the requirements of section 401(f)(2)
- 2—The United States or any of its agencies or instrumentalities
- 3—A state, the District of Columbia, a U.S. commonwealth or possession, or any of their political subdivisions or instrumentalities
- 4-A foreign government or any of its political subdivisions, agencies, or instrumentalities
- 5-A corporation
- 6—A dealer in securities or commodities required to register in the United States, the District of Columbia, or a U.S. commonwealth or possession
- 7—A futures commission merchant registered with the Commodity Futures Trading Commission
- 8-A real estate investment trust
- 9—An entity registered at all times during the tax year under the Investment Company Act of 1940
- 10-A common trust fund operated by a bank under section 584(a)
- 11—A financial institution
- 12—A middleman known in the investment community as a nominee or custodian
- 13—A trust exempt from tax under section 664 or described in section 4947

The following chart shows types of payments that may be exempt from backup withholding. The chart applies to the exempt payees listed above, 1 through 13.

IF the payment is for	THEN the payment is exempt for		
Interest and dividend payments	All exempt payees except for 7		
Broker transactions	Exempt payees 1 through 4 and 6 through 11 and all C corporations. S corporations must not enter an exempt payee code because they are exempt only for sales of noncovered securities acquired prior to 2012.		
Barter exchange transactions and patronage dividends	Exempt payees 1 through 4		
Payments over \$600 required to be reported and direct sales over \$5,000 <sup>1</sup>	Generally, exempt payees 1 through 5 <sup>2</sup>		
Payments made in settlement of payment card or third party network transactions	Exempt payees 1 through 4		

<sup>&</sup>lt;sup>1</sup> See Form 1099-MISC, Miscellaneous Income, and its instructions.

**Exemption from FATCA reporting code.** The following codes identify payees that are exempt from reporting under FATCA. These codes apply to persons submitting this form for accounts maintained outside of the United States by certain foreign financial institutions. Therefore, if you are only submitting this form for an account you hold in the United States, you may leave this field blank. Consult with the person requesting this form if you are uncertain if the financial institution is subject to these requirements. A requester may indicate that a code is not required by providing you with a Form W-9 with "Not Applicable" (or any similar indication) written or printed on the line for a FATCA exemption code.

- A—An organization exempt from tax under section 501(a) or any individual retirement plan as defined in section 7701(a)(37)
  - B—The United States or any of its agencies or instrumentalities
- C-A state, the District of Columbia, a U.S. commonwealth or possession, or any of their political subdivisions or instrumentalities
- D—A corporation the stock of which is regularly traded on one or more established securities markets, as described in Regulations section 1.1472-1(c)(1)(i)
- E—A corporation that is a member of the same expanded affiliated group as a corporation described in Regulations section 1.1472-1(c)(1)(i)
- F—A dealer in securities, commodities, or derivative financial instruments (including notional principal contracts, futures, forwards, and options) that is registered as such under the laws of the United States or any state
  - G-A real estate investment trust
- H—A regulated investment company as defined in section 851 or an entity registered at all times during the tax year under the Investment Company Act of 1940
  - I-A common trust fund as defined in section 584(a)
  - J-A bank as defined in section 581
  - K-A broker
- L—A trust exempt from tax under section 664 or described in section 4947(a)(1)

M—A tax exempt trust under a section 403(b) plan or section 457(g) plan

**Note:** You may wish to consult with the financial institution requesting this form to determine whether the FATCA code and/or exempt payee code should be completed.

### Line 5

Enter your address (number, street, and apartment or suite number). This is where the requester of this Form W-9 will mail your information returns. If this address differs from the one the requester already has on file, write NEW at the top. If a new address is provided, there is still a chance the old address will be used until the payor changes your address in their records.

## Line 6

Enter your city, state, and ZIP code.

# Part I. Taxpayer Identification Number (TIN)

**Enter your TIN in the appropriate box.** If you are a resident alien and you do not have and are not eligible to get an SSN, your TIN is your IRS individual taxpayer identification number (ITIN). Enter it in the social security number box. If you do not have an ITIN, see *How to get a TIN* below

If you are a sole proprietor and you have an EIN, you may enter either your SSN or EIN.

If you are a single-member LLC that is disregarded as an entity separate from its owner, enter the owner's SSN (or EIN, if the owner has one). Do not enter the disregarded entity's EIN. If the LLC is classified as a corporation or partnership, enter the entity's EIN.

**Note:** See *What Name and Number To Give the Requester,* later, for further clarification of name and TIN combinations.

How to get a TIN. If you do not have a TIN, apply for one immediately. To apply for an SSN, get Form SS-5, Application for a Social Security Card, from your local SSA office or get this form online at www.SSA.gov. You may also get this form by calling 1-800-772-1213. Use Form W-7, Application for IRS Individual Taxpayer Identification Number, to apply for an ITIN, or Form SS-4, Application for Employer Identification Number, to apply for an EIN. You can apply for an EIN online by accessing the IRS website at www.irs.gov/Businesses and clicking on Employer Identification Number (EIN) under Starting a Business. Go to www.irs.gov/Forms to view, download, or print Form W-7 and/or Form SS-4. Or, you can go to www.irs.gov/OrderForms to place an order and have Form W-7 and/or SS-4 mailed to you within 10 business days.

If you are asked to complete Form W-9 but do not have a TIN, apply for a TIN and write "Applied For" in the space for the TIN, sign and date the form, and give it to the requester. For interest and dividend payments, and certain payments made with respect to readily tradable instruments, generally you will have 60 days to get a TIN and give it to the requester before you are subject to backup withholding on payments. The 60-day rule does not apply to other types of payments. You will be subject to backup withholding on all such payments until you provide your TIN to the requester.

**Note:** Entering "Applied For" means that you have already applied for a TIN or that you intend to apply for one soon.

**Caution:** A disregarded U.S. entity that has a foreign owner must use the appropriate Form W-8.

### Part II. Certification

To establish to the withholding agent that you are a U.S. person, or resident alien, sign Form W-9. You may be requested to sign by the withholding agent even if item 1, 4, or 5 below indicates otherwise.

For a joint account, only the person whose TIN is shown in Part I should sign (when required). In the case of a disregarded entity, the person identified on line 1 must sign. Exempt payees, see *Exempt payee code*, earlier.

**Signature requirements.** Complete the certification as indicated in items 1 through 5 below.

<sup>&</sup>lt;sup>2</sup> However, the following payments made to a corporation and reportable on Form 1099-MISC are not exempt from backup withholding: medical and health care payments, attorneys' fees, gross proceeds paid to an attorney reportable under section 6045(f), and payments for services paid by a federal executive agency.

- 1. Interest, dividend, and barter exchange accounts opened before 1984 and broker accounts considered active during 1983. You must give your correct TIN, but you do not have to sign the certification.
- 2. Interest, dividend, broker, and barter exchange accounts opened after 1983 and broker accounts considered inactive during 1983. You must sign the certification or backup withholding will apply. If you are subject to backup withholding and you are merely providing your correct TIN to the requester, you must cross out item 2 in the certification before signing the form.
- **3. Real estate transactions.** You must sign the certification. You may cross out item 2 of the certification.
- **4. Other payments.** You must give your correct TIN, but you do not have to sign the certification unless you have been notified that you have previously given an incorrect TIN. "Other payments" include payments made in the course of the requester's trade or business for rents, royalties, goods (other than bills for merchandise), medical and health care services (including payments to corporations), payments to a nonemployee for services, payments made in settlement of payment card and third party network transactions, payments to certain fishing boat crew members and fishermen, and gross proceeds paid to attorneys (including payments to corporations).
- 5. Mortgage interest paid by you, acquisition or abandonment of secured property, cancellation of debt, qualified tuition program payments (under section 529), ABLE accounts (under section 529A), IRA, Coverdell ESA, Archer MSA or HSA contributions or distributions, and pension distributions. You must give your correct TIN, but you do not have to sign the certification.

# What Name and Number To Give the Requester

For this type of account:	Give name and SSN of:
1. Individual	The individual
Two or more individuals (joint account) other than an account maintained by an FFI	The actual owner of the account or, if combined funds, the first individual on the account 1
3. Two or more U.S. persons (joint account maintained by an FFI)	Each holder of the account
Custodial account of a minor     (Uniform Gift to Minors Act)	The minor <sup>2</sup>
5. a. The usual revocable savings trust (grantor is also trustee)	The grantor-trustee <sup>1</sup>
b. So-called trust account that is not a legal or valid trust under state law	The actual owner <sup>1</sup>
Sole proprietorship or disregarded entity owned by an individual	The owner <sup>3</sup>
7. Grantor trust filing under Optional Form 1099 Filing Method 1 (see Regulations section 1.671-4(b)(2)(i) (A))	The grantor*
For this type of account:	Give name and EIN of:
Disregarded entity not owned by an individual	The owner
9. A valid trust, estate, or pension trust	Legal entity <sup>4</sup>
10. Corporation or LLC electing corporate status on Form 8832 or Form 2553	The corporation
Association, club, religious, charitable, educational, or other tax- exempt organization	The organization
12. Partnership or multi-member LLC	The partnership
13. A broker or registered nominee	The broker or nominee

For this type of account:	Give name and EIN of:
14. Account with the Department of Agriculture in the name of a public entity (such as a state or local government, school district, or prison) that receives agricultural program payments	The public entity
15. Grantor trust filing under the Form 1041 Filing Method or the Optional Form 1099 Filing Method 2 (see Regulations section 1.671-4(b)(2)(i)(B))	The trust

- <sup>1</sup> List first and circle the name of the person whose number you furnish. If only one person on a joint account has an SSN, that person's number must be furnished.
- <sup>2</sup> Circle the minor's name and furnish the minor's SSN.
- <sup>3</sup> You must show your individual name and you may also enter your business or DBA name on the "Business name/disregarded entity" name line. You may use either your SSN or EIN (if you have one), but the IRS encourages you to use your SSN.
- <sup>4</sup> List first and circle the name of the trust, estate, or pension trust. (Do not furnish the TIN of the personal representative or trustee unless the legal entity itself is not designated in the account title.) Also see *Special rules for partnerships*, earlier.
- \*Note: The grantor also must provide a Form W-9 to trustee of trust.

**Note:** If no name is circled when more than one name is listed, the number will be considered to be that of the first name listed.

# Secure Your Tax Records From Identity Theft

Identity theft occurs when someone uses your personal information such as your name, SSN, or other identifying information, without your permission, to commit fraud or other crimes. An identity thief may use your SSN to get a job or may file a tax return using your SSN to receive a refund

To reduce your risk:

- Protect your SSN,
- Ensure your employer is protecting your SSN, and
- Be careful when choosing a tax preparer.

If your tax records are affected by identity theft and you receive a notice from the IRS, respond right away to the name and phone number printed on the IRS notice or letter.

If your tax records are not currently affected by identity theft but you think you are at risk due to a lost or stolen purse or wallet, questionable credit card activity or credit report, contact the IRS Identity Theft Hotline at 1-800-908-4490 or submit Form 14039.

For more information, see Pub. 5027, Identity Theft Information for Taxpayers.

Victims of identity theft who are experiencing economic harm or a systemic problem, or are seeking help in resolving tax problems that have not been resolved through normal channels, may be eligible for Taxpayer Advocate Service (TAS) assistance. You can reach TAS by calling the TAS toll-free case intake line at 1-877-777-4778 or TTY/TDD 1-800-829-4059.

Protect yourself from suspicious emails or phishing schemes. Phishing is the creation and use of email and websites designed to mimic legitimate business emails and websites. The most common act is sending an email to a user falsely claiming to be an established legitimate enterprise in an attempt to scam the user into surrendering

private information that will be used for identity theft.

The IRS does not initiate contacts with taxpayers via emails. Also, the IRS does not request personal detailed information through email or ask taxpayers for the PIN numbers, passwords, or similar secret access information for their credit card, bank, or other financial accounts.

If you receive an unsolicited email claiming to be from the IRS, forward this message to <code>phishing@irs.gov</code>. You may also report misuse of the IRS name, logo, or other IRS property to the Treasury Inspector General for Tax Administration (TIGTA) at 1-800-366-4484. You can forward suspicious emails to the Federal Trade Commission at <code>spam@uce.gov</code> or report them at <code>www.ftc.gov/complaint</code>. You can contact the FTC at <code>www.ftc.gov/idtheft</code> or 877-IDTHEFT (877-438-4338). If you have been the victim of identity theft, see <code>www.ldentityTheft.gov</code> and Pub. 5027.

Visit www.irs.gov/IdentityTheft to learn more about identity theft and how to reduce your risk.

## **Privacy Act Notice**

Section 6109 of the Internal Revenue Code requires you to provide your correct TIN to persons (including federal agencies) who are required to file information returns with the IRS to report interest, dividends, or certain other income paid to you; mortgage interest you paid; the acquisition or abandonment of secured property; the cancellation of debt; or contributions you made to an IRA, Archer MSA, or HSA. The person collecting this form uses the information on the form to file information returns with the IRS, reporting the above information. Routine uses of this information include giving it to the Department of Justice for civil and criminal litigation and to cities, states, the District of Columbia, and U.S. commonwealths and possessions for use in administering their laws. The information also may be disclosed to other countries under a treaty, to federal and state agencies to enforce civil and criminal laws, or to federal law enforcement and intelligence agencies to combat terrorism. You must provide your TIN whether or not you are required to file a tax return. Under section 3406, payers must generally withhold a percentage of taxable interest, dividend, and certain other payments to a payee who does not give a TIN to the payer. Certain penalties may also apply for providing false or fraudulent information.